

# SOT1092-4

plastic thermal enhanced very thin quad flat package; no leads; 36 terminals; body 6 mm x 6 mm x 0.85 mm 20 September 2017 Package inform

Package information

### 1. Package summary

Terminal position code	Q (quad)
Package type descriptive code	HVQFN36
Package type industry code	HVQFN36
Package style descriptive code	HVQFN (thermal enhanced very thin quad flatpack; no leads)
Package body material type	P (plastic)
Mounting method type	S (surface mount)
Issue date	3-10-2016
Manufacturer package code	SOT1092-4

#### Table 1. Package summary

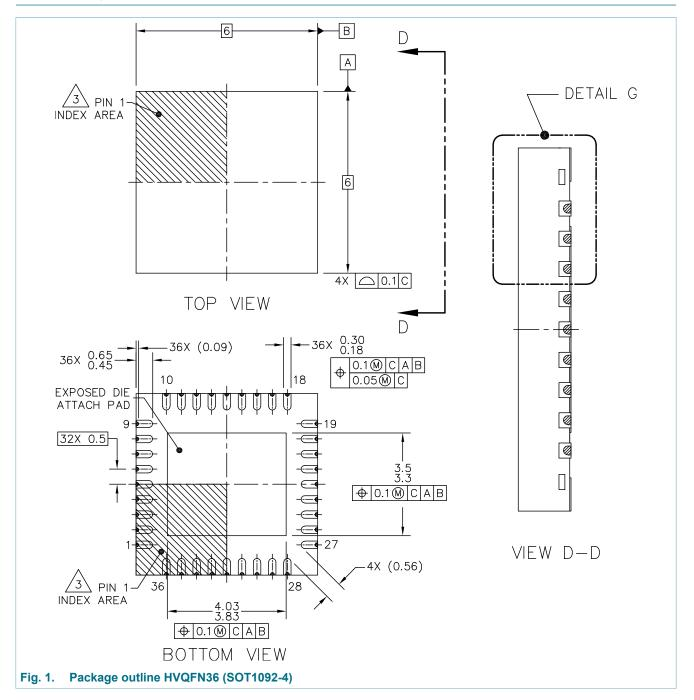
Symbol	Parameter	Min	Тур	Nom	Max	Unit
D	package length	5.9	-	6	6.1	mm
E	package width	5.9	-	6	6.1	mm
A	seated height	0.8	-	0.85	1	mm
е	nominal pitch	-	-	0.5	-	mm
n <sub>2</sub>	actual quantity of termination	-	-	36	-	A/A



### SOT1092-4

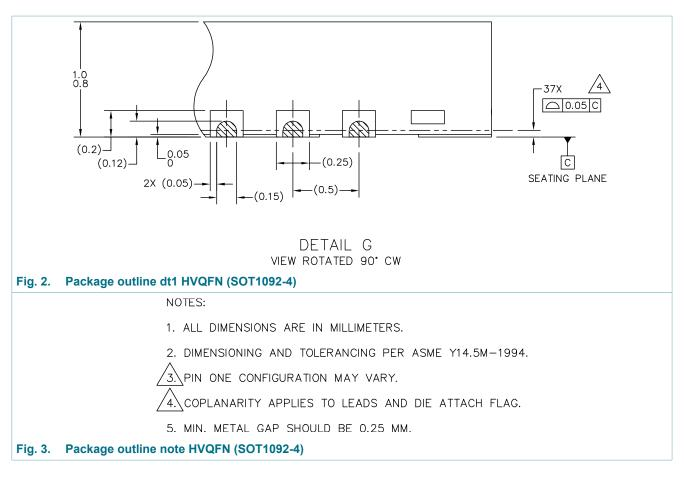
plastic thermal enhanced very thin quad flat package; no leads; 36 terminals; body 6 mm x 6 mm x 0.85 mm

### 2. Package outline



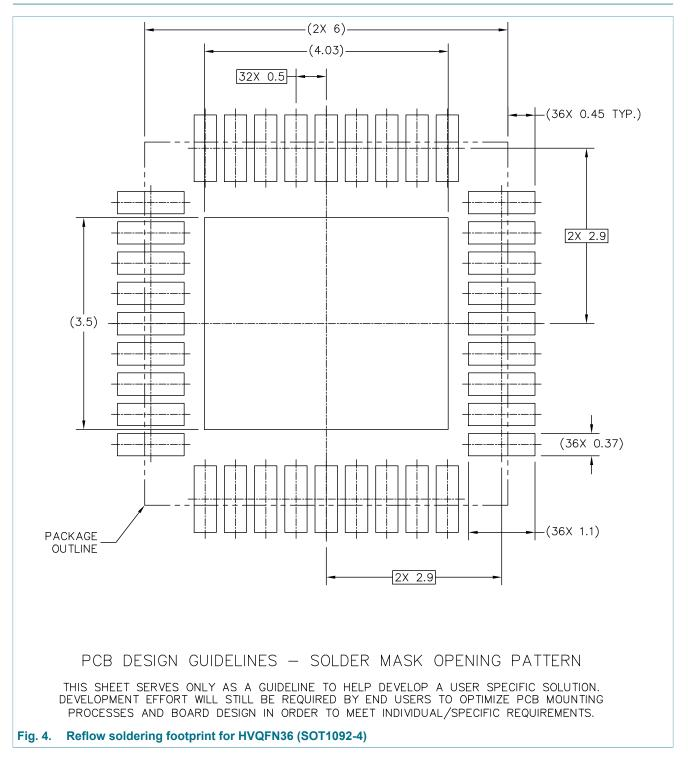
# SOT1092-4

plastic thermal enhanced very thin quad flat package; no leads; 36 terminals; body 6 mm x 6 mm x 0.85 mm



plastic thermal enhanced very thin quad flat package; no leads; 36 terminals; body 6 mm x 6 mm x 0.85 mm

### 3. Soldering



# SOT1092-4

#### **NXP Semiconductors**

plastic thermal enhanced very thin quad flat package; no leads; 36 terminals; body 6 mm x 6 mm x 0.85 mm

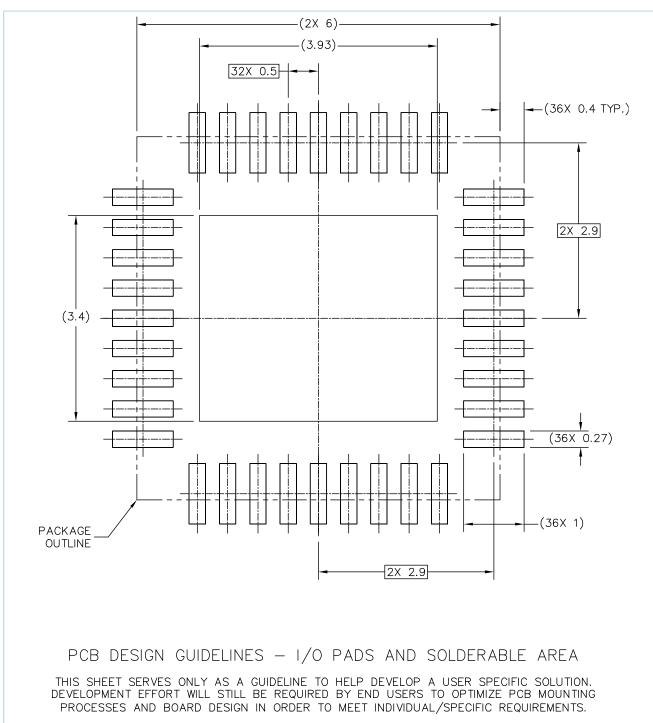


Fig. 5. Reflow soldering footprint fr2 for HVQFN36 (SOT1092-4)

# SOT1092-4

plastic thermal enhanced very thin quad flat package; no leads; 36 terminals; body 6 mm x 6 mm x 0.85 mm

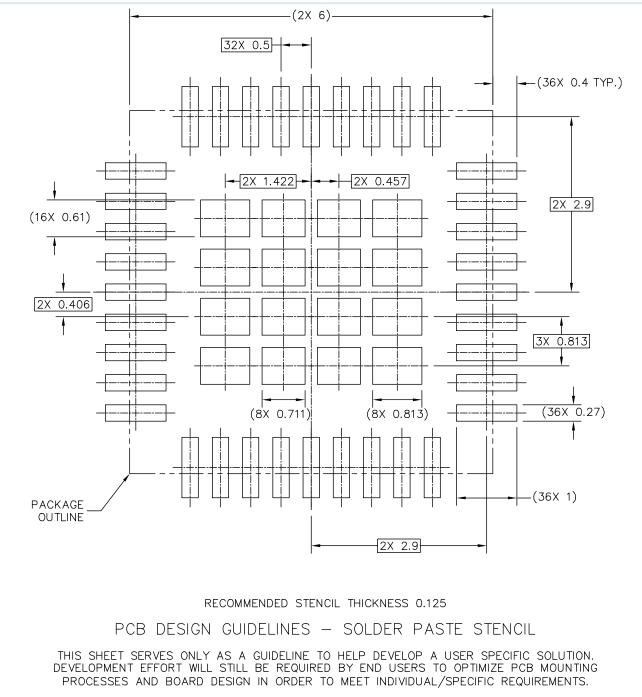


Fig. 6. Reflow soldering footprint fr3 for HVQFN36 (SOT1092-4)

SOT1092-4

# SOT1092-4

plastic thermal enhanced very thin quad flat package; no leads; 36 terminals; body 6 mm x 6 mm x 0.85 mm

### 4. Legal information

#### Disclaimers

Limited warranty and liability — Information in this document is believed to be accurate and reliable. However, NXP Semiconductors does not give any representations or warranties, expressed or implied, as to the accuracy or completeness of such information and shall have no liability for the consequences of use of such information. NXP Semiconductors takes no responsibility for the content in this document if provided by an information source outside of NXP Semiconductors.

In no event shall NXP Semiconductors be liable for any indirect, incidental, punitive, special or consequential damages (including - without limitation - lost profits, lost savings, business interruption, costs related to the removal or replacement of any products or rework charges) whether or not such damages are based on tort (including negligence), warranty, breach of contract or any other legal theory.

Notwithstanding any damages that customer might incur for any reason whatsoever, NXP Semiconductors' aggregate and cumulative liability towards customer for the products described herein shall be limited in accordance with the *Terms and conditions of commercial sale* of NXP Semiconductors.

**Right to make changes** — NXP Semiconductors reserves the right to make changes to information published in this document, including without limitation specifications and product descriptions, at any time and without notice. This document supersedes and replaces all information supplied prior to the publication hereof.

# SOT1092-4

plastic thermal enhanced very thin quad flat package; no leads; 36 terminals; body 6 mm x 6 mm x 0.85 mm

### 5. Contents

1.	Package summary	. 1
2.	Package outline	. 2
3.	Soldering	. 4
4.	Legal information	. 7

© NXP Semiconductors N.V. 2017. All rights reserved

For more information, please visit: http://www.nxp.com For sales office addresses, please send an email to: salesaddresses@nxp.com Date of release: 20 September 2017

8/8